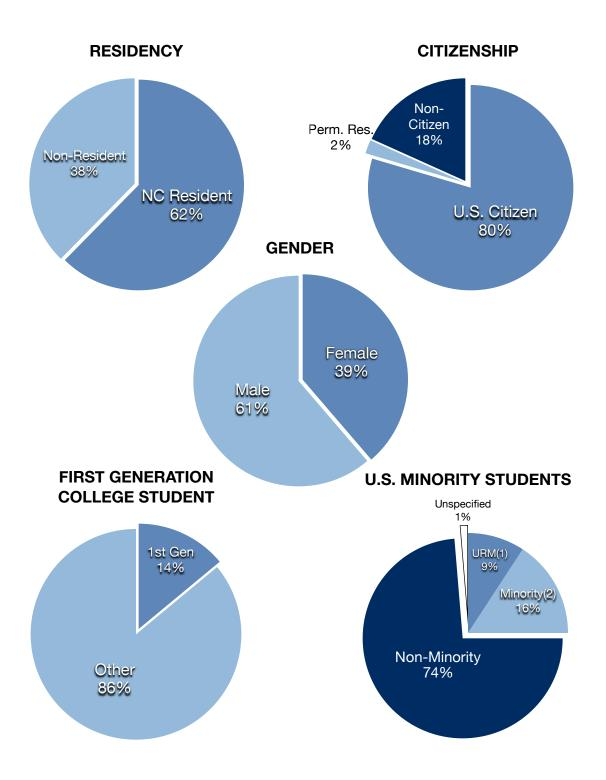
Dr. Michael Rappa, Founding Director

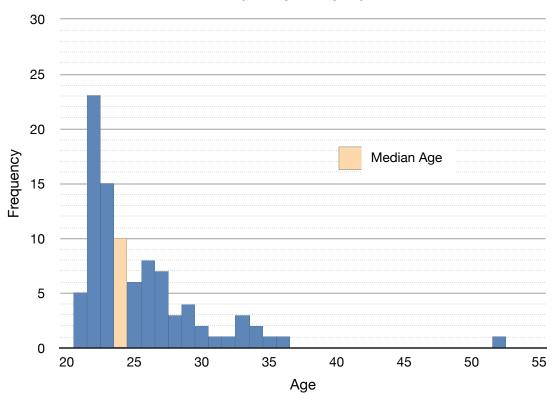
MASTER OF SCIENCE IN ANALYTICS **2023 ADMISSIONS REPORT** Applications for admission received: 567 Applicants offered admission: 123 22% Acceptance rate: Number of candidates enrolled: 93 Enrollment rate: 76% U.S. citizens/permanent residents enrolled: 82% North Carolina residents enrolled: 62% 39% Women enrolled: 14 Countries of origin of enrolled students: 3 Average number of years since undergraduate degree: Median undergraduate grade point average (GPA): 3.72 Graduated with academic honors: 63% Previously employed full-time (3 or more years): 35% 25 / 24 Average age / median age: 21 - 52Range in age:

Admissions results for Class of 2023 reported as of July 1, 2022.

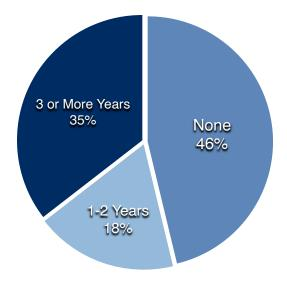


- (1) Underrepresented Minority (URM) defined as a U.S. citizen or permanent resident who identifies as Black/ African American, Hispanic/Latino, American Indian, Native Alaskan, Native Hawaiian or Pacific Islander, and those who are multiracial or multiethnic.
- (2) Minority defined as a U.S. citizen or permanent resident who identifies as non-white, not including URM.

AGE DISTRIBUTION



PRIOR WORK EXPERIENCE



UNDERGRADUATE SCHOOLS ATTENDED

Anhui University of Science and Technology New College of Florida

Anna University North Carolina State University

Appalachian State University Pepperdine University

Ateneo de Manila University **Rutgers University**

Barnard College Stetson University

Brigham Young University Symbiosis International University

California Polytechnic State, San Luis Obispo The Cooper Union

Central Washington University University of Akron

Donghua University University of Calgary

Duke University University of Illinois at Urbana-Champaign

Earlham College University of Miami

Elon University University of Mississippi

University of Mumbai **Emory University**

Ewha Womans University University of North Carolina at Chapel Hill

Florida Atlantic University University of North Carolina at Charlotte

Furman University University of North Carolina at Wilmington

Haverford College University of Pittsburgh

Higher School of Economics, Moscow University of South Carolina

K. J. Somaiya College of Engineering Utah State University

Lahore University of Management Sciences West Chester University

Lenoir-Rhyne University Western Carolina University

Wheaton College, Massachusetts

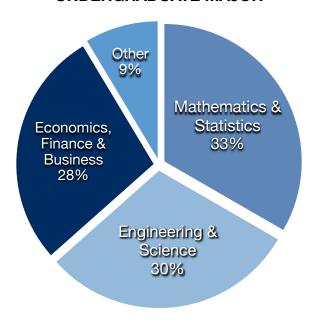
Mount Holyoke College

Macalester College

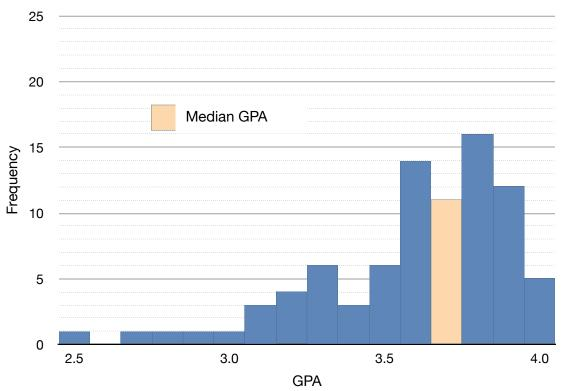
Nagpur University

National Chengchi University

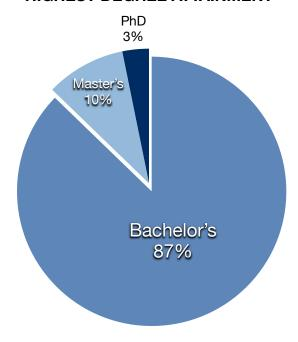
UNDERGRADUATE MAJOR



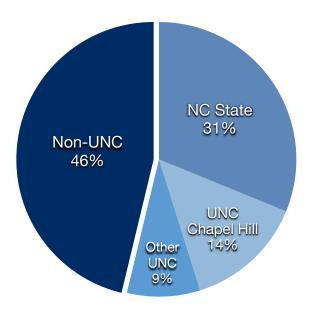
GRADE POINT AVERAGE (GPA) DISTRIBUTION



HIGHEST DEGREE ATTAINMENT



UNC SYSTEM GRADUATES



State of Residency Output Description: Ou



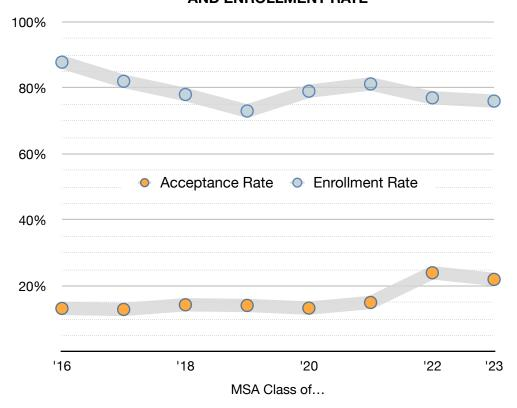
Countries of Origin – MSA Class of 2023

- China
- Ecuador
- India
- Georgia
- Germany
- Nigeria
- Pakistan

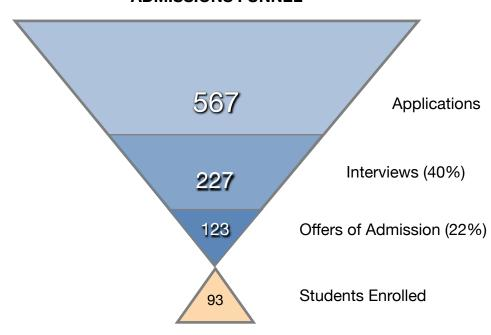
- Philippines
- Russia
- South Korea
- Taiwan
- United Kingdom
- U.S.A.
- Vietnam



RECENT TRENDS IN ACCEPTANCE RATE AND ENROLLMENT RATE



ADMISSIONS FUNNEL



ADMISSIONS TIMETABLE	
Applications open:	June 1
1st round application deadline for domestic candidates:	November 1
Priority application deadline for International candidates:	December 15
2nd round application deadline for domestic candidates:	February 1
Final application deadline for International candidates:	February 15
3rd round application deadline for domestic candidates:	April 1
Program begins for Class of '23:	June 2023

DIRECTOR'S CERTIFICATION

The admissions results referred to above present fairly, in all material respects, the academic profile of the Institute's students at matriculation as of July 1, in conformity with principles generally accepted among universities in the United States of America.

Dr. Michael Rappa
Institute Director

Source URL: analytics.ncsu.edu/reports/admission/MSA2023.pdf

NC STATE UNIVERSITY