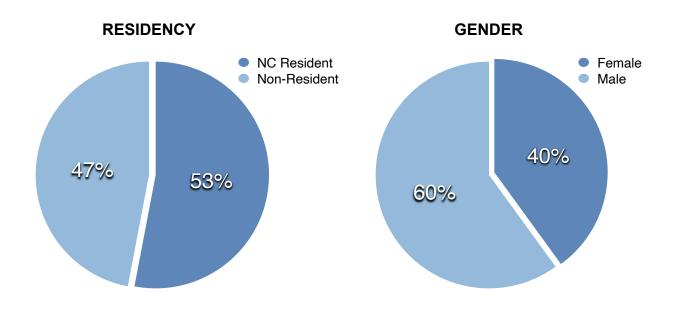
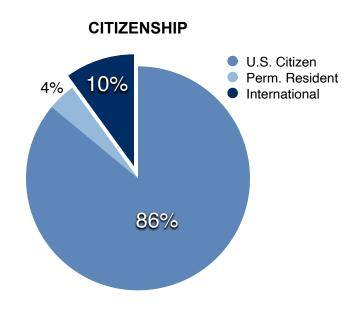


MASTER OF SCIENCE IN ANALYTICS ENROLLMENT REPORT – CLASS OF 2015

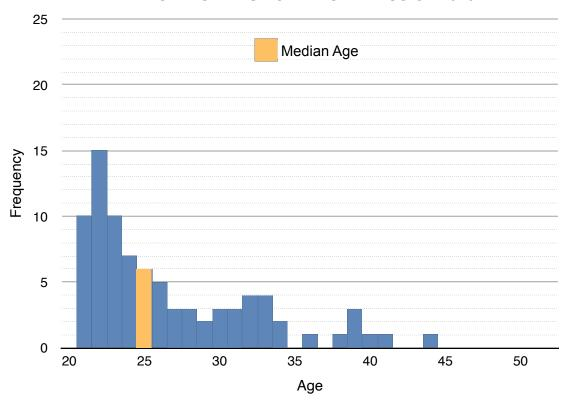
ENROLLMENT SUMMARY	
Applications for admission received:	796
Applicants offered admission:	102
Acceptance rate:	12.8%
Number of candidates enrolled:	86
Enrollment rate:	84.3%
U.S. citizens/permanent residents enrolled:	90%
North Carolina residents enrolled:	53%
Women enrolled:	40%
Countries of origin of enrolled students:	18
Number of years since undergraduate degree:	5
Average undergraduate grade point average (GPA):	3.53
Graduated with academic honors:	60%
Previously employed full-time (3 or more years):	51%
Average age / median age:	27 / 25
Range in age:	20 – 44
Results reported as of June 15, 2014.	

BASIC DEMOGRAPHICS - MSA CLASS OF 2015

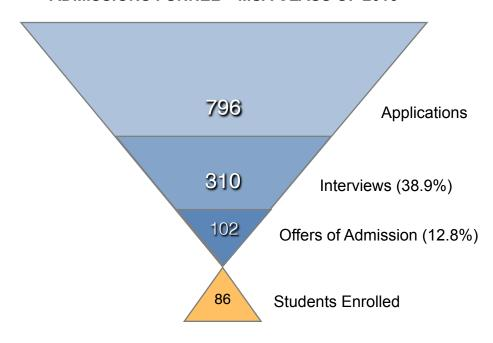




AGE DISTRIBUTION - MSA CLASS OF 2015



ADMISSIONS FUNNEL - MSA CLASS OF 2015



UNDERGRADUATE SCHOOLS ATTENDED MSA CLASS OF 2015

Abilene Christian University Alabama State University Annamalai University

Appalachian State University

Babson College Boise State University Brigham Young University

California Polytechnic State U -

San Luis Óbispo Centre College Doane College

Bucknell University

East Carolina University

Elon University
Gettysburg College

Grand Valley State University

Instituto Tecnológico Autónomo de México

Ithaca College Lafayette College Lindsey Wilson College

North Carolina State University

Northwestern University
Pennsylvania State University
Portland State University

Rhodes College SRM University (India)

State University of New York at Oswego

Towson University
Troy University

United States Military Academy at West Point

United States Naval Academy Universidad EAFIT (Colombia) Università di Pavia (Italy) Université Paris Diderot

University of Florida
University of Mary Washington

University of Massachusetts Amherst

University of Miami

University of North Carolina at Asheville University of North Carolina at Chapel Hill University of North Carolina at Wilmington

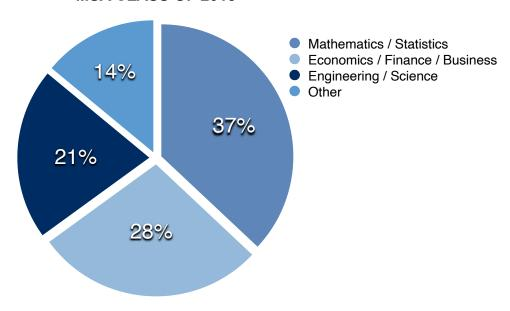
University of Rochester University of Texas at Austin University of the West Indies

University South Dakota at Vermillion

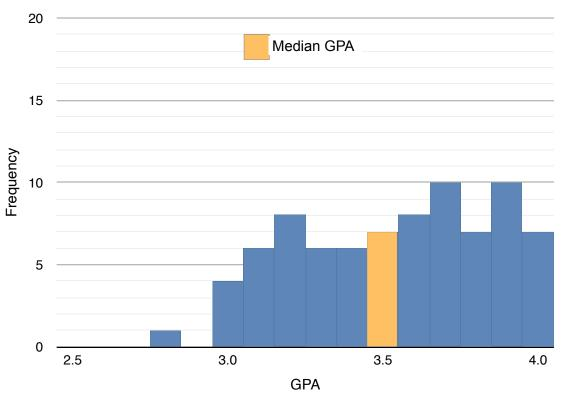
Virginia Military Institute Wake Forest University

Williams College

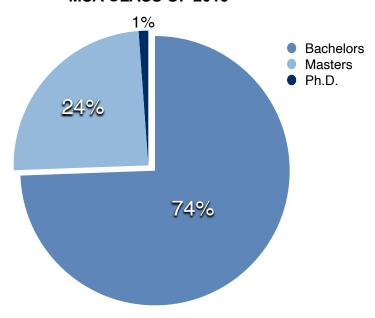
UNDERGRADUATE MAJOR MSA CLASS OF 2015



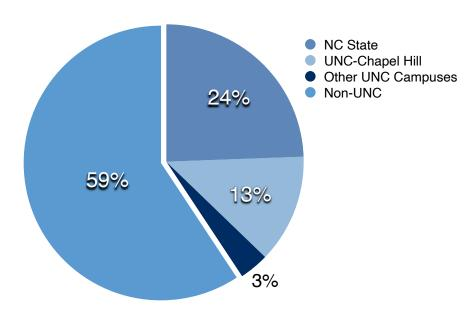
GRADE POINT AVERAGE (GPA) DISTRIBUTION MSA CLASS OF 2015



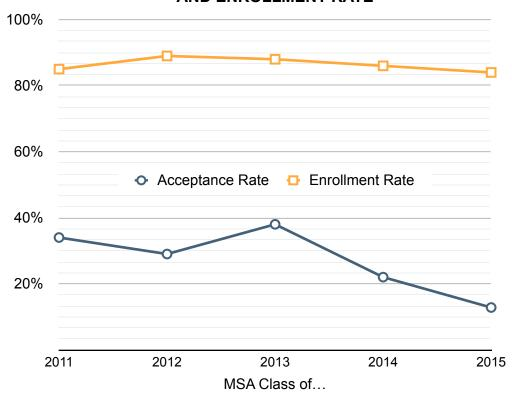
HIGHEST DEGREE ATTAINMENT MSA CLASS OF 2015



UNC SYSTEM GRADUATES MSA CLASS OF 2015

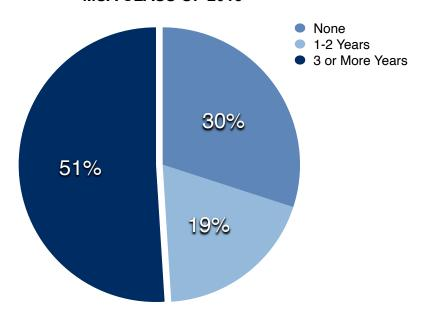


RECENT TRENDS IN ACCEPTANCE RATE AND ENROLLMENT RATE





PRIOR WORK EXPERIENCE MSA CLASS OF 2015



ADMISSIONS TIMETABLE – MSA CLASS OF 2016	
Applications open	June 1
1st round decisions by:	December 1
International student application deadline:	December 15
2nd round application deadline:	February 1
2nd round decisions completed:	March 15
Final round application deadline:	April 1
Final round decisions completed:	May 15
Program begins:	June 2014

Source URL: <u>analytics.ncsu.edu/reports/enrollment/MSA2015.pdf</u>

http://analytics.ncsu.edu

NC STATE UNIVERSITY